


Canadian Immigration Port of Entry

Kay Balite and Amy Braye

Regulated International Student Immigration Advisors





Please comply with the following:

- Do not record
- Turn off video
- Mute microphone
- Ask questions at the end
- Only ask questions pertaining to webinar topic



What documents should I prepare?





Pack these in your carry-on bag:

- 1. Valid passport 6-months minimum from date of arrival
 - Temporary Resident Visa (TRV) visa sticker on your passport
 OR
 - Electronic Travel Authorization (eTA)
- 2. Letter of Introduction/Study Permit letter of approval.
- 3. MSVU Letter of Acceptance
- 4. Confirmation of Enrolment Letter or other proof of course registration.
- 5. Proof of English proficiency if required (IELTS or TOEFL)
- 6. Valid medical exam IRCC approved physician (if required). **NOTE:** a medical exam is only valid for 12 months.



Pack these in your <u>carry-on bag:</u>

- 7. Proof of funds to show that you have enough money to support yourself during your stay in Canada.
 - Official receipt of tuition payment
 - o GIC
 - Cash or traveler's cheque
 - Wire transfer receipt
 - Scholarships
 - Online/mobile banking app
- 8. Letters of reference (not academic or work) or any other documents recommended by the visa office where you applied.

NOTE: you must have access to ALL the documents you submitted in your study permit application (electronic and/or printed copies).



Temporary Resident Visa (TRV) or Canadian Visa

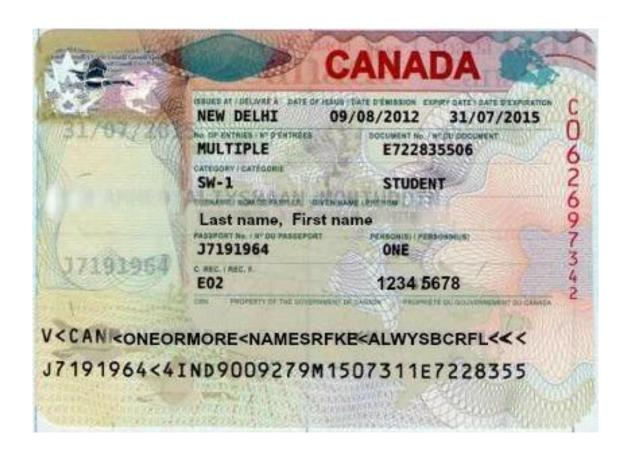
IMPORTANT: Do not travel to Canada unless this has been issued to you.

EXCEPT if you are:

- from a visa-exempt country (you will need an eTA) or
- be a US passport holder.



Temporary Resident Visa SAMPLE



NOTE: this does not require a separate application. This is automatically granted when your Study Permit is approved. Once approved, you need to send your passport to receive this sticker on your passport.



Electronic Travel Authorization (eTA)

IMPORTANT: Do not travel to Canada unless this has been issued to you.

EXCEPT if you are:

- from a country that requires a TRV; or
- a US passport holder.

NOTE: This is automatically given if your study permit application is approved. You will only receive an email of approval - no sticker or notation on your passport.

Click here to check eTA validity: eTA Status Check



What you need to complete the form and pay for your eTA

You will need:

• a valid **passport** from a <u>visa-exempt country</u>



As of April 26, 2022: Lawful permanent residents of the United States are exempt from the eTA requirement. Find out what documents you need to travel to Canada.

- a valid email address, AND
- one of the following acceptable methods of payment to pay the \$7 CAD fee (non-refundable):
 - Visa[®], Mastercard[®], American Express[®],
 - o a pre-paid Visa[®], Mastercard[®] or American Express[®],
 - Visa Debit, or Debit Mastercard,
 - UnionPay[®], or
 - ∘ JCB Card[®].

▼ Overview of the eTA application process













1. Get your passport, credit or debit card

2. Use the online form to apply. The form cannot 3. Pay \$7 CAD for your eTA right after you 4. Get an email about your eTA application. Most

5. You may need to submit documents

or

In case you need to apply: eTA Application



Letter of Introduction or Study Permit Approval Letter

NOTE: this is the document that says your Study Permit has been approved.



	Date: March 01, 2022	
\	UCI: 11 Application: S304	
	Bring this lette r of introduction with you to Canada. It has information that may be used by the Canada Border Services Agency to issue your study permit.	
	-	
	Bangladesh	
	Dangiadesii	
	Dear ,	
	Your application to study in Canada has been initially approved by Immigration, Refugees and Citizenship Canada. The final decision to issue you a study permit and allow you to enter	
	Canada is made after an examination by an officer in Canada. At that time, an officer will assess if you still meet the requirements of the <i>Immigration and Refugee Protection Act</i> , its Regulations and any other Canadian legislation.	
\	Type: Permit - SP / Permis - PE	
	Type: Fernit - 3F / Fernis - FE Document number: F313	
\	Letter of Introduction validity (YYYY/MM/DD): 2023/03/	
\	Medical Examination validity (YYYY/MM/DD): 2022/10/	



Study Permit

When you meet the CBSA officer, you will exchange your Letter of Introduction for your Study Permit. Then:

- Check ALL the details printed on your Study Permit;
- Make sure everything is correct;
- Make sure the document is printed clearly.
- Look for the work authorization and conditions.

If there is no work authorization you will need to do a Study Permit renewal or amendment from Halifax.

You WILL NOT be able to work until you receive the new document.

This can take a very long time.



Study Permit SAMPLE





How do I know if I have the work authorization?





ADDITIONAL INFORMATION/INFORMATION SUPPLÉMENTAIRE

Date Issued/Délivré le: 2022/03/03 (yyyy/mm/dd - aaaa/mm/j)

Expiry Date/Date d'expiration: 2025/04/30 30

Case Type/Genre de cas:

Institution Name/Nom de l'institution: **DESIGNATED LEARNING INST-NS** Field of Study/Domaine d'études: ARTS/HUMANITIES/SOCIAL SCIENCE In Force From/En vigueur le: 2022/03/03

Conditions:

1. MUST LEAVE CANADA BY 2025/04/30

2. NOT VALID FOR EMPLOYMENT IN BUSINESSES RELATED TO THE SEX TRADE SUCH AS STRIP CLUBS. MASSAGE PARLOURS OR ESCORT SERVICES.

(yyyy/mm/dd - aaaa/mm/jj)

(yyyy/mm/dd - aaaa/mm/jj)

3. MAY ACCEPT EMPLOYMENT ON OR OFF CAMPUS IF MEETING ELIGIBILITY CRITERIA AS PER R186(F). (V) OR (W). MUST CEASE WORKING IF NO LONGER MEETING THESE CRITERIA.

Remarks/Observations: **ZJF342**

THIS DOES NOT AUTHORIZE RE-ENTRY/CECI N'AUTORISE PAS LA RÉ-ENTRÉE

THIS FORM HAS BEEN ESTABLISHED BY THE MINISTER OF IMMIGRATION, REFUGEES AND CITIZENSHIP CANADA - THIS DOCUMENT IS THE PROPERTY OF THE GOVERNMENT OF CANADA FORMULAIRE ÉTABLI PAR LE MINISTRE DE L'IMMIGRATION, RÉFUGIÉS ET CITOYENNETÉ CANADA - LE PRÉSENT DOCUMENT EST LA PROPRIÉTÉ DU GOUVERNEMENT DU CANADA



Co-op Work Permit

If your Letter of Introduction indicates WP on the 2nd page, **make** sure that a Study Permit AND a Co-op Work Permit are both issued.

If you forget this at the PoE, you will have to apply in Canada. Processing times for this process are long, so this may delay your program completion.

Co-op WP is required for work terms (co-op/practicum/internship) required in your program. For example:

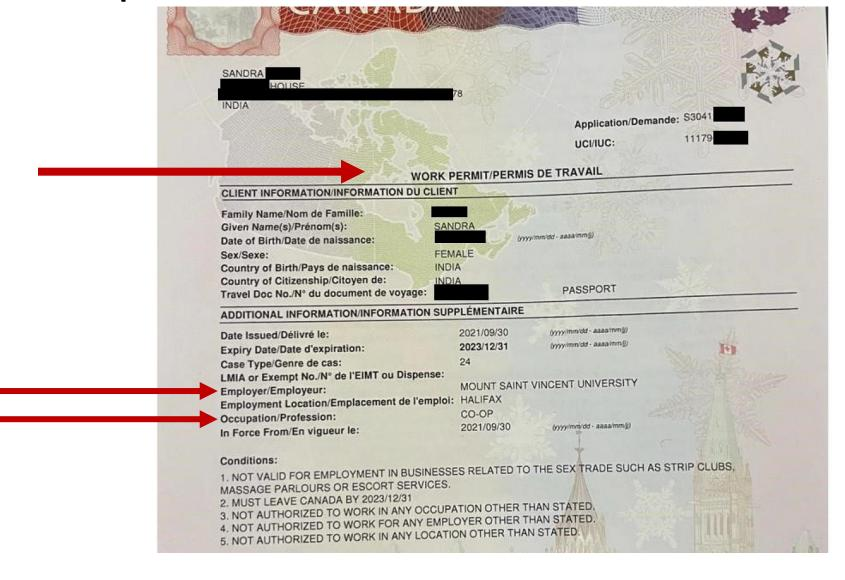
- Tourism and Hospitality,
- Public Relations undergrad,
- Child and Youth Studies undergrad,
- MEd. Lifelong Learning, etc.



\	Date: July 11, 2023
	UCI: 11-32 Application: S30
	Bring this letter of introduction with you to Canada. It has information that may be used by the Canada Border Services Agency to issue your study permit.
	Javier
	Chile
	Dear Javier
	Your application to study in Canada has been initially approved by Immigration, Refugees and Citizenship Canada. The final decision to issue you a study permit and allow you to enter Canada is made after an examination by an officer in Canada. At that time, an officer will assess if you still meet the requirements of the <i>Immigration and Refugee Protection Act</i> , its Regulations and any other Canadian legislation.
	Type: Permit - WP / Permis - PT Document number: U51
\	Letter of Introduction validity (YYYY/MM/DD): 2025/09/30
\	Medical Examination validity (YYYY/MM/DD): N/A



Co-op Work Permit SAMPLE





How do I request a Confirmation of Enrolment Letter?





Letter Request Form Registrar's Office Halifax NS B3M 2J6 902.457.6117 FAX 902.457.6498 registration@msvu.ca Please complete the form in full and return to the Registrar's Office. Allow five or more business days for processing.									
Personal Information									
Stud	ent ID# L	ast Name		First Name(s)					
Apar	tment/Street		Town/City		Province	Postal Code			
Program of Study Phone Number Mount Email Address									
Type of Request									
4	☑ Confirmation of enrollment								
	Confirmation of eligibility to graduate								
	Confirmation of eligibility to graduate for <i>Nova Scotia Teacher Certification</i> . (An official transcript noting eligibility to graduate. Please note that email is not a delivery option.)								
	Confirmation of eligibility to graduate for Teacher Certification (for provinces other than Nova Scotia)								
	Confirmation that graduation has occurred								
	Potential eligibility to graduate (upon completion of current courses)								



e-Medical SAMPLE





Source:



Information Sheet

Visit date: 16 Mar 2022

Client personal details


Family name: Given names: Gender: Date of birth:

Country of birth:



Client identity details

Identity document presented: Identity document number: Issuing country: Date of issue: Date of expiry:



30 Jun 2021 29 Jun 2031 Clinic

Client visa details

IME:

Upfront medical type:

IME# UMI#



Passport validity dates

Instructions to the client

This information sheet outlines the status of the immigration health examinations that you have undertaken at an eMedical clinic.

1 year validity from visit date. Must be valid on the date of arrival in Canada.



- ✓ Come prepared with all your documents printed and organized in a <u>waterproof</u> envelope or folder.
- ✓ Take a few slow deep breathes before it is your turn.
- ✓ Greet with a smile and listen carefully! Do not be afraid to ask for clarifications.

Practice examples:

- Sorry officer, but could you please slowly repeat that?
- Sorry officer, but could you please clarify or explain what you mean by that?
- ✓ Do not rush! Take time to review the information on your permits.
- ✓ Do not be afraid to request for changes and have your SP/Co-op WP re-printed.

Practice examples:

- Excuse me officer, I was advised by my university to make sure I have work authorization on my study permit, can you please add this to my permit so I can get my Social Insurance Number without problems? Thank you!
- o Excuse me officer, I noticed an error on this part of my permit, can you please correct this? Thank you!
- ✓ Make electronic copies and a photocopy of ALL your documents.
 - documents prior to your arrival
 - documents you receive upon arrival





- ✓ Bring a reusable water bottle
- ✓ Bring adapter for electronics Type A and B sockets (110V)
- ✓ Secure temporary accommodation if without permanent housing
- ✓ Spices are allowed but no plant seeds and raw food
- ✓ Bring some cash \$1,000-\$2,000 for initial expenses (\$10,000 CAD maximum), and a debit and credit card if possible
- ✓ Bring your laptop or budget \$800 to purchase in Canada
- ✓ Bring layers of clothing to keep warm
- ✓ Pack traditional clothing for cultural events
- Read emails from the International Centre carefully and ask questions if you do not understand: international@msvu.ca





Connect with us

Kay Balite

International Student Advisor International Education Centre www.msvu.ca/international international@msvu.ca

Office number: +1-902 457-6488 (M-F, 9am-5pm)

Emergency phone line during travel: +1-902-457-6111

or +1-902-457-6412

Book an appointment: click here

Facebook: Mount International

Instagram: @msvu_iec

TikTok: @msvu_iec





QUESTIONS?